Regular Pool Care



Run pump and filter at least
hours per day.



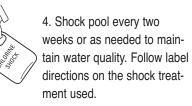
2. Regularly test water for pH, total alkalinity and chlorine levels.



3. Maintain at least 0.5 ppm chlorine level at all times. A chlorinator or floater is recommended. If using chlorine pucks in the skimmer basket, place them under the INSTANT FROG[®].

KING TECHNOLOGY, INC.

530 11th Avenue South • Hopkins, MN 55343 952-933-6118 • FAX 952-933-2206 800-222-0169 • www.kingtechnology.com



5. Check filter gauge regularly and clean or backwash when needed per the manufacturer's directions.

6. Periodically clean skimmer basket of excess debris as normal.

7. REMEMBER TO REPLACE THE INSTANT FROG® EVERY 6 MONTHS OR AFTER ONE POOL SEASON WHICHEVER IS SHORTER.



U.S. Patents: D460,325; D460,664; 6,217,892; 6,383,507; 6,500,334; 6,551,609; 6,652,871; 7,014,780 and other U.S. and Foreign Patents Pending. • EPA Ext. No. 071209-A2-001 E032411553051143R6N • 20-48-0142

INSTANT FROG®

Patented Mineral Disinfectant for In Ground Pools Instruction Manual



- \bullet Up to 50% reduction in chlorine use.*
- Eliminates daily dosing for less work.



Adopt a FROG[®] for Worry-Free Water!

- Take FROG home and experience softer water with a crystal clear shine.
- Make FROG a part of your family.
- Adopt an easier, more fun pool environment.

*Compared to the minimum EPA recommended chlorine level of 1.0 ppm for a stabilized swimming pool.

Specifications

- For inground pools ONLY.
- · Lasts 6 months once product is wetted.
- · Easy to set reminder dial for product replacement.
- Reduces chlorine use up to 50%*. (With chlorinator or floater turn setting down or use fewer tablets.)

Pool Start Up

Balance water according to the chart.

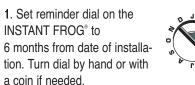
2. Shock pool
to remove all
contaminants.
(Follow
manufacturer's
directions.)

WATER BALANCE	GUIDELINES
pH:	7.2-7.8
Total Alkalinity:	60-120 ppm
Calcium Hardness:	150-400
Total Dissolved Solids:	<1500
Stabilizer:	20-80 ppm
Free Chlorine:	0.5-1.0 ppm

*Compared to the minimum EPA recommended chlorine level of 1.0 ppm for a stabilized swimming pool

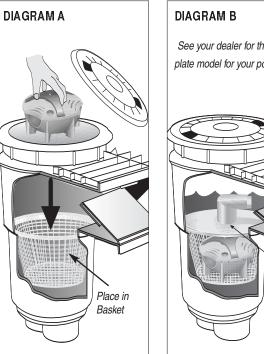
Thank you for purchasing the INSTANT FROG®. With mineral pool care, your water will feel softer, shine brighter while reducing chemicals and overall pool maintenance.

Installing an INSTANT FROG®



2. Remove skimmer cover and skimmer basket handle if applicable. Insert the INSTANT FROG[®] into skimmer basket. DIAGRAM A

3. If using the INSTANT FROG[®] with a suction side automatic cleaner installed through the skimmer, it will be necessary to use a vac plate that may come with the skimmer or automatic cleaner. DIAGRAM B



See your dealer for the correct vac plate model for your pool.

